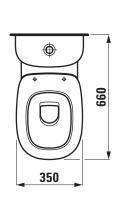
SET MIMO

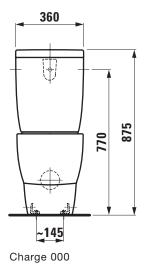
Floorstanding WC combination 82455.6



TECHNICAL DA	TA		
Order no.	82455.6	Mounting acc. excl.	for VARIO-outlet 70 - 160 mm LAUFEN-
Certified to	EN 997, EN 33		connection, order no. 89009.2
Specification	Washdown for min. 6/3-I-flush		for VARIO-outlet 160 - 265 mm only LAUFEN-
	back to wall		connection, order no. 89902.5
	closed water rim	Colours	see colour table
	Charge 000 – 2 fixing holes, without lateral holes	SPECIFICATION TEXT	
Special specification	Charge 231 – 2 fixing holes, with lateral holes	Floorstanding WC pan washdown MIMO, sanitary ceramic, for cistern	
Outlet	horizontal	EN 997, EN 33, min. 5/3-I-flush, dimensions 350 x 660 x 440 mm	
	VARIO, vertical 70 - 265 mm	outlet horizontal, VARIO vertical 70 - 265 mm	
Weight	33,0 kg	back to wall, concealed trap, concealed fixation	
Accessories excl.	Charge 000 - Cistern, order no. 82755.0, 82755.2	Special feature: concealed surfaces directing water are fully glazed	
	Charge 231 - Cistern, order no. 82755.3, 82755.5	throughout, closed water rim, vacuum checked	
	WC seat and cover, order no. 89255.0	Further options / accessories: Surface refinement LCC (only white), lateral	
	WC seat and cover with automatic lowering	holes, cistern 82755.0, 82755.2, 82755.3, 82755.5, 82755.7, WC seat and	
	system, order no. 89255.1	cover 89255.0, WC seat and cover with automatic lowering 89255.1	
Mounting acc. incl.	Fixing set, order no. 89175.7	Order no. 82455.6	

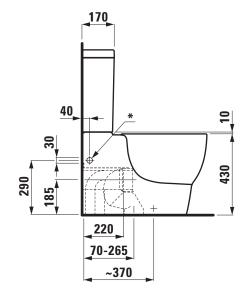
TECHNICAL DRAWINGS / S 1 : 20





^{~145} Charge 231

360



^{* =} Only Charge 231 (Charge 000 without holes)